Welcome to APU

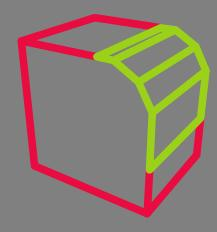
Few quick tips to help you get up and running.

- 1) System Overview
- 2) Controller Navigation
- 3) Climate Control Mode
- 4) Battery Charge Mode
- 5) Advised Maintenance

6) Additional Information


Refer to the owner's manual for more in-depth information. Information in this document may change at any time without notice. For most current version visit www.greenapu.com/start





Green APU provides: heating, cooling, and battery charging for your truck without main engine idle.


CALL FOR 24/7 TECH SUPPORT 877-751-0686



Climate control mode maintains incab comfort. The unit will alternate between AC and heat in accordance to the set temperature.

Battery charge mode maintains coolant temperature and battery charge. System will automatically turn on when one is low.

2)Controller Navigation





Rotate knob to choose menu item.

Push knob to select item.

>Climate Control
Battery Charger
Maintenance
Diagnostics



Keep scrolling for additional menu options.

3)Climate Control Mode

Climate Control Battery Charger Maintenance Diagnostics

\$↓

Engine Start in 30s Preheat ON Hold To Cancel Start Please Wait...

APU will start cooling or heating depending on set temperature.

To start climate control mode, choose it from the main screen.

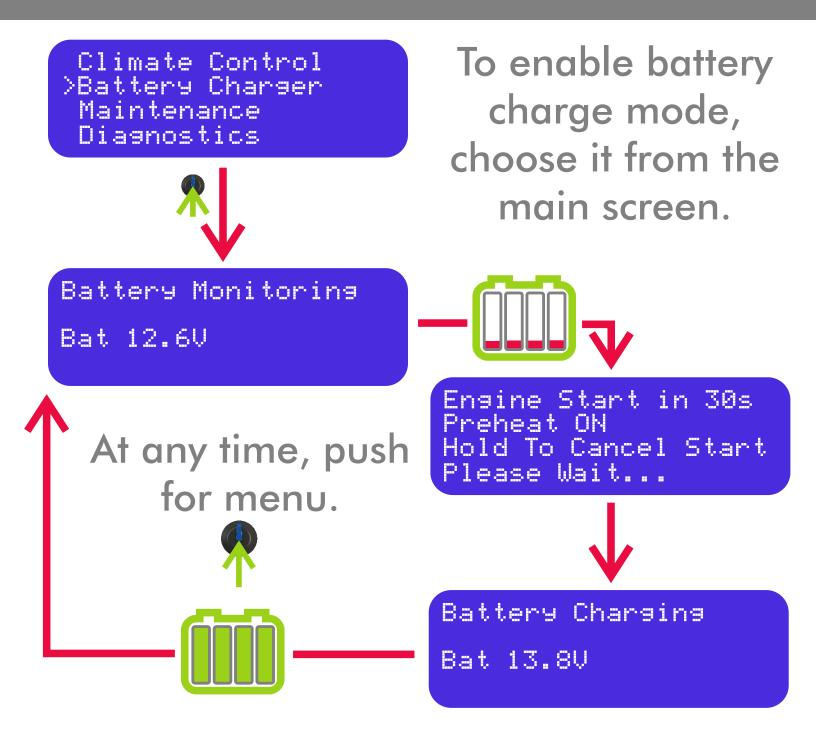
Temp 80°F Set 75°F A/C Fan AUTO Bat 13.5V



Set Temperature >Set Fan Speed Battery Charger OFF

4)Battery Charge Mode





5)Advised Maintenance

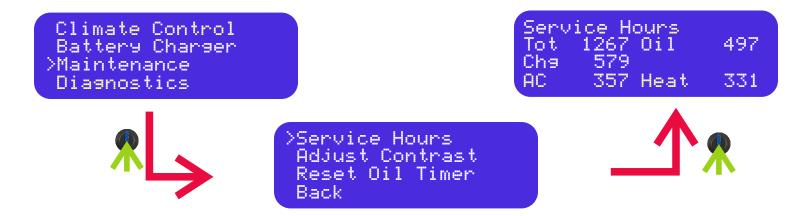


INSPECT			
daily	fluid levels, add if needed		
every 300h	check for leaks or damage		
every 300h	AC and alternator belts, adjust if needed		
1st 100h then every 600h	all fasteners		
every 600h	engine mounts		

REPLACE			
1st 100h then every 600h	engine oil and filter		
1st 100h then every 600h	fuel filter		
every 2600h	AC compressor belt		
every 1300h	60 Amp alternator belt		
every 2600h	100 Amp alternator belt		

CLEAN		
every 300h	engine air filter	
every 600h	HVAC air filter	
every 600h	engine compartment and condenser	

You can view the unit's hour meter under the maintenance option in main menu.



6)Additional Information

The climate control mode is meant to optimize cab comfort. When selected the outside unit will turn on, automatically activating AC or heat mode depending on set temperature. Use the in-cab controller to select desired temperature and fan speed. "Auto" fan speed is recommended for optimum system performance.

The battery charge mode is designed to ensure your truck starts every time; regardless of how low the temperature is or how long it sat in the yard. When selected, the in-cab controller will monitor battery voltage and engine coolant temperature. When voltage drops below 12.6V or coolant temperature falls below 33°F, the system will activate.

ITEM	PART NUMBER	SUPPLIER
Engine oil (2.9qt.)	#700 SUPREME 7000 [™] SYNTHETIC PLUS SAE 15W-40	SCHAEFFER OIL
Oil filter	57145 PH4386	WIX FRAM
Fuel filter	33262 C7516	WIX FRAM
Air filter	RU-0160	K&N
Air filter cleaning kit	99-5000	K&N
AC compressor belt	6PK775 K060305	BANDO GATES
60 AMP alternator belt	RPF2310 XL7312	BANDO GATES
100 AMP alternator belt	5PK850 K050335	BANDO GATES